

Task 2.4 - EENSULATE Foam material characterisation and durability assessment

WP2

Lead Partner: Selena Labs Partner Contributors: SELENA

Dissemination Level: Confidential Deliverable due date: – M 36 (August 2019) Actual submission date: M 43 (February 2020) Deliverable Version: V1

| Project Acronym | EENSULATE |
|--------------------|---|
| Project Title | Development of innovative lightweight and highly insulating energy efficient components and associated enabling materials for cost- effective retrofitting and new construction of curtain wall facades |
| Grant Agreement n° | 723868 |
| Funding Scheme | Innovation Action |
| Call | H2020- EEB-2016 |
| Торіс | EEB-01-2016 Highly efficient insulation materials with improved properties |
| Starting Date | 1 st August 2016 |
| Duration | 42 Months |





Executive summary

The present report describes the work undertaken by SELENA to finalise the synthesis and characterisation of a foam with high heat insulating and fire retardant properties to be used for the production of two products: a two-component polyisocyanurate foam (TCF) and a one-component polyurethane foam (OCF), both doped with nanoparticles. The activities described start form the outcomes of Task 2.1 "Synthesis of smart fillers", Task 2.2 "Surfactants development", and Task 2.3 "Foam formulation production". In order to enter the market, an external certification is required. Selena has submitted foam samples to test thermal conductivity (both OCF and TCF) and the reaction to fire (TCF only). The results of the former are satisfactory, while latter test shown that the product is difficult to ignite (C), produces no droplets during burning (d0), but the speed of smoke emission is of high intensity (s3). Final result corresponds to DIN B1 class, equal to current E Euroclass, which is highest possible for polyurethane products; however, our foam contains no toxic chlorinated fire retardants and little TCPP, which makes it more environmentally benign. An outcome of the work, regarding the performance of TCF foam, has been published recently in *Fire Technology* journal.





Table of Contents

| 1 | | Introductio | n | 6 |
|---|---------|---------------|---|----|
| 2 | | PIR (TCF) an | nd PUR (OCF) further developments | 7 |
| 3 | | Experiment | al | 8 |
| | 3.1 | Test Metho | ds | 8 |
| | 3.1.3 | 1 Scanni | ing electron microscopy (SEM) | 8 |
| | 3.1.2 | 2 Therm | nogravimetric analysis (TGA) | 8 |
| | 3.1.3 | 3 Cone o | calorimeter (CC) tests | 9 |
| | 3.1.4 | 4 Single | Burning Item (SBI) | 10 |
| | 3.1. | 5 Therm | nal Conductivity | 11 |
| 4 | | Results | | 13 |
| | 4.1 The | e TCF – PIR f | foam | 13 |
| | 4.1.1 P | arameters & | & durability for developed TCF formulations | 13 |
| | 4.1.2 | 2 Single Bur | ning Item (SBI) analysis for TCF | 14 |
| | 4.1. | 3 Obtained | certificates for TCF | 20 |
| | 4.2 The | e OCF – PU f | foam | 22 |
| | 4.2.3 | 1 Param | eters & durability of OCF | 22 |
| | 4.2.2 | 2 Certifi | cates obtained for OCF | 23 |
| 5 | | Publication | of the results | 25 |
| 6 | | Conclusion. | | 27 |





List of Figures

| Figure 3-1 Cone calorimeter (CC) tests | 9 |
|--|----|
| Figure 3-2 Schematic of the SBI test configuration | 11 |
| Figure 3-3 SBI tests performed | 11 |
| Figure 3-4 Thermal Conductivity test machine | 12 |
| Figure 4-1 Results for each of the tests in the reports | 18 |
| Figure 4-2 Pictures of tested samples | 19 |
| Figure 4-3 Pictures of tested samples after exposure to fire | 19 |
| Figure 4-4 Certification of TCF in terms of thermal insulation (ITB). | 20 |
| Figure 4-5 Certification of TCF in terms of fire resistance (Pavus) | 21 |
| Figure 4-6 Developed OCF formulation compared with benchmark, B1– YIELD (left) and FLAMMABILITY ((right) | |
| Figure 4-7 Special system (1,5K) which consist of several elements like specific can with tailored little inside | |
| Figure 4-8 Certification of OCF in terms of thermal insulation | 24 |
| Figure 5-1 Title page of recent publication. | 26 |





List of Tables

| Table 2-1 European Fire Resistance classification | 7 |
|---|-----|
| Table 4-1 performed TCF and OCF formulations with smart filler | 13 |
| Table 4-2 List of key parameters for TCF a Benchmark - MW/ prepared by foaming machine | 13 |
| Table 4-3 Flammability and smoke emission behaviour of EE27.3.4 new& new poliolpolyeterol & LDH | 14 |
| Table 4-4 List of key parameters for developed OCF foam (with <2,5 off LDH1 and <5,5% off EG) a | and |
| benchmark B1 Straw PU Foam, Tytan | 22 |





Abbreviations and Acronyms

- [CC] Cone calorimeter analysis;
- [FP] Fire performance;
- [FR] Fire retardant;
- [LDH] Layered doubled hydroxides;
- [MDI] Methylene diphenyl isocyanate
- [PIR] Polyisocyanurate insulation;
- [PUR] Polyurethane foam;
- [SBI] Single burning test;
- [TGA] Thermogravimetric analysis;
- [ZrP] Zirconium phosphate;





1 Introduction

Based on the outcomes of Task 2.1, Task 2.2 and Task 2.3, SELENA developed two insulating products: a twocomponent polyisocyanurate foam (TCF) and a one-component polyurethane foam (OCF), both doped with nanoparticles.

This document presents the work performed by SELENA in the framework of Task 2.4 "EENSULATE Foam material characterisation and durability assessment". The aim is to characterise the TCF and OCF in order to ensure their compliance with the expected requirements.

The characterisation comprised the assessment of:

- a) Insulation properties (initial and aged thermal conductivity measurements of unfilled OCF and filled OCF)
- b) Yield (foam volume measurements)
- c) Fire resistance (cone calorimeter evaluation)
- d) Dimensional stability of OCF under specified temperature and humidity conditions

e) Morphology and porosity (confocal microscopy characterization, X-ray computer assisted microtomography, nitrogen absorption, SAXS-WAXS, SEM-EDX)

- f) Aged thermal conductivity measurements of unfilled OCF and filled OCF
- g) Thermal properties (TGA-DTA evaluation)
- h) Aging of the final product in oven to accelerate the aging process and characterizing the aged product.

Most of the results were already included in D2.3; in the present report the final data are presented.





2 PIR (TCF) and PUR (OCF) further developments

To improve the fire retardancy and fire behaviour of the PIR (TCF) and PUR (OCF) foams, Selena checked the potential synergistic effect between organically modified nanoclay LDH and flame retardants, like expandable graphite. Regarding the flammability of polymer insulation-related flame retardants, the substitution of commonly used halogen-based flame retardants for eco-friendly "greener" ones, such as mineral fillers like Layered Double Hydroxides (LDH) nanocomposites, is currently of great interest for avoiding the release of corrosive and toxic volatile compounds from combustion. In contrast to common halogenated compounds used as flame-retardants, LDH attract significant attention and are explored as second-generation fireretardant materials to alternatively be used as efficient and more environmental friendly additives to various polymers with the ability to improve both their flame retardancy and thermal stability. Despite their effectiveness, LDHs have until now limited commercial success as fire retardants because of their difficulty to disperse and distribute in polymers, which limits their effectiveness and most available studies concern their incorporation in PU foam. The behaviour of LDH and EG in the foams were checked using scanning electron microscopy, thermogravimetric analysis (TGA), Cone calorimeter (CC) tests, Single Burning Item (SBI) and in Thermal Conductivity Test.

Moreover, PIR foam was produced by using an excess of the methylene diphenyl isocyanate (MDI) component. The resultant PIR product is provided with greater heat stability, increased flame resistance, chemical resistance and dimensional stability, than that of a PUR foam.

The chemical modification generating PIR foam and the possibility to adding traditional flame retardant properties with lamellar filler permit to orient the European classification of flame properties of EENSULATE foam to that of phenolic foam/ PIR block foam (see Table 1) but with thermal insulation typical of PU foam.

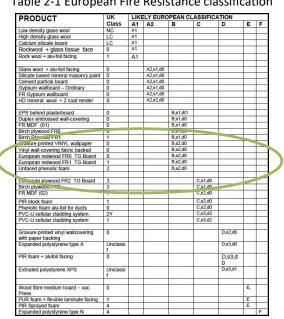


Table 2-1 European Fire Resistance classification





3 Experimental

In order to investigate the characteristics of the two developed foam formulations, Selena conducted a number of experiments. Tests concerned are:

- ✓ Scanning electron microscopy (SEM);
- ✓ Thermogravimetric analysis (TGA);
- ✓ Cone calorimeter (CC) tests;
- ✓ Single Burning Item (SBI);
- ✓ Thermal Conductivity.

Testing methodologies were extensively described in D2.3, below a short summary is reported in order to facilitate the interpretation of results presented in section 4.

3.1 Test Methods

In order to further investigate the LDH dispersion in the polymer matrix, thermal resistance and insulating properties of the developed two base products, the following analyses were carried out. Tests results are reported in section 4 of the document.

3.1.1 Scanning electron microscopy (SEM)

The Cellular structure of the samples was evaluated by means of **scanning electron microscopy (SEM)**. In particular, field emission scanning electron microscope (FE-SEM) FEG LEO 1525 (Zeiss Oberkochen Germany) equipped with Bruker EDX probe has been used.

The parameters of scanning electron microscope are the following:

- ✓ Accelerating voltage 15 kV;
- Measurement mode secondary electrons;
- ✓ FE-SEM micrographs, collected by depositing the samples on a stub holder and after a sputter coating with chromium for 20 s (about 10 nm in thickness).

3.1.2 Thermogravimetric analysis (TGA)

The thermal stability of the samples was evaluated by means of **thermogravimetric analysis (TGA)** under N₂ (inert gas) environment in a Mettler Toledo TGA apparatus. The following parameters were determined:

- ✓ initial degradation temperature, T5% (temperature at 5% weight loss);
- ✓ corresponding maximum temperature, Tmax;
- ✓ weight loss, W, for each degradation step and char residue at 1000°C.

About 10 mg foam sample was placed in an alumina pan with no lid. The heating rate was 20°C/min with a N_2 flow of 150 ml/min.





3.1.3 Cone calorimeter (CC) tests

Cone calorimeter (CC) tests were performed with a Dark Star Research Ltd (UK) apparatus according to the ISO 5660-1 at 50 kW/m². The dimensions of the samples are 100mm x 100mm x 24mm and the density of the samples was approximately 50 kg/m³. Experimental results includes:

- ✓ Mass Loss Rate (MLR);
- ✓ Heat Release Rate (HRR);
- ✓ time to ignition (TTI);
- ✓ Combustion Time (CT);
- ✓ smoke production rate (SPR);
- ✓ smoke;
- ✓ CO yield.

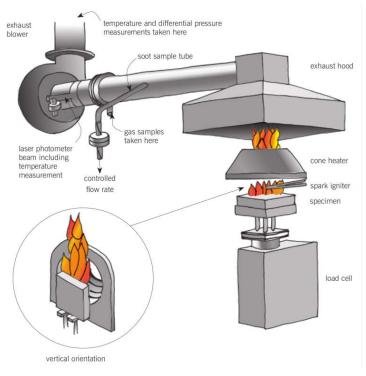




Figure 3-1 Cone calorimeter (CC) tests





3.1.4 Single Burning Item (SBI)

Single Burning Item (SBI) checks the reaction to fire, according to EN ISO 13823.

During each test, Rate of Heat Release (RHR) is determined based on oxygen consumption calorimeter principles. Furthermore, Rate of Smoke Production (RSP) is measured at the exhaust duct based on light attenuation principles. The drop of flaming particles is visually observed during the first **10 minutes** of the entire façade profile and **26 minutes** for the TCF foam alone test. Finally, lateral flame spread, and maximum flame reached during the test is recorded throughout the test.

The classification parameters of the SBI test are

- ✓ Fire Growth Rate (FIGRA), Total Heat Release (THR);
- ✓ Smoke Growth Rate (SMOGRA);
- ✓ Total Smoke Production (TSP);
- ✓ Lateral Flame Spread (LFS);
- ✓ existence of Flame Droplets (FDP);

The foam samples used for the tests were selected by SELENA based on the cone calorimeter and single flame tests.

The preparation of the first SBI test was carried out by FOCCHI and they were tested at ULSTER UNIVERSITY. In total, four samples were tested, including mineral wool and the three foam samples as tested in the cone calorimeter (i.e. 18.3.4_B_Yellow-SBI, 27.3.4_C_Orange-SBI and 27.3.4_D_Black-SBI, as mentioned in chapter 4). The aluminum coated surface face of the specimens was exposed to the heating conditions of the test when the specimens were mounted in the test position. The test specimen comprised two walls mounted into an aperture in a specimen trolley such that they formed a vertical 90° corner (see Figure 3-4).

The second test was prepared by Selene and performed in a certified laboratory the Czech Accreditation Institute -PAVUS. Foam EE 27.3.4 new & new polyol-polyetherol & LDH (modification of the orange formula) were checked.

The test samples were stored in a conditional room prior to the tests. A schematic of the samples is show below.





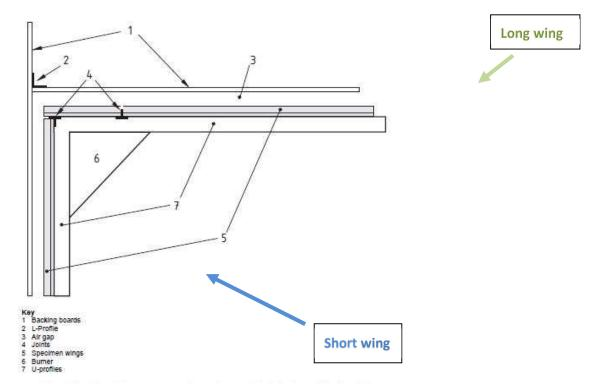


Figure 3-2 Schematic of the SBI test configuration



Figure 3-3 SBI tests performed

3.1.5 Thermal Conductivity

For the measurements of thermal resistance and insulating properties of the developed two products a device for testing the thermal conductivity of matrices insulating: EPS, XPS, PUR, mineral wool, etc. was used. (Figure 3-4).







Figure 3-4 Thermal Conductivity test machine

In a heat flow meter (HFM), the test specimen are placed between two heated plates with controlled temperature, in order to reach a user-defined mean sample temperature. A temperature drop is inducted as well to measure heat flowing through the specimen. The sample thickness (L) corresponds to the actual sample dimension or to match the desired thickness of a compressible sample. The heat flow (Q) through the sample is measured by two calibrated heat flux transducers or covering a large area of both sides of the specimen.

After reaching a thermal equilibrium, the test is considered completed. The heat flux trans- ducer output is calibrated with a standard. For the calculation of the thermal conductivity (X) the average heat flux and the thermal resistance (R) is used, in accordance with Fourier's Law. The thermal transmittance, also known as U-value, is the reciprocal of the total thermal resistance. The lower the U-value, the better the insulating ability.

The samples dimensions were the following:

- ✓ Width: min: 300 mm, max: unlimited
- ✓ Length: min: 300 mm, max: unlimited
- ✓ Thickness: min: 3 mm aerogel, 10 mm EPS, XPS; max: 60 mm aerogel, 100 mm EPS, XPS

Studies of heat transfer properties on a constant level, thermal conductivity and thermal resistance of flat panel specimens in accordance with ISO 8301, EN 12667 and EN 12939 were performed as well.





4 Results

The present section illustrates results obtained from the test performed on the different foam formulations. The table below summarises the final formulations that were investigated.

| # | Name of the developed receipt | Type of Formulation | | |
|---|--|------------------------|--|--|
| 1 | EE18.3.4 yellow | | | |
| 2 | EE27.3.4 black | | | |
| 3 | EE27.3.4 orange | - | | |
| 4 | Foam EE 27.3.4 new & black | TCF | | |
| 5 | Foam EE 27.3.4 new & orange | | | |
| 6 | Foam EE 27.3.4 new & new poliolpolieterol & LDH (modification of the orange formula) | | | |
| 7 | WP5-6-2 (spray polyurethane foam) | OCF | | |

Table 4-1 performed TCF and OCF formulations with smart filler

4.1 The TCF – PIR foam

4.1.1 Parameters & durability for developed TCF formulations

As illustrated in chapter 4.1 of D2.3, researches has been conducted in order to improve TCF flow dimensional stability, and the formulation for the demonstration buildings was selected (EE 27.3.4 new & new poliolpolyeterol FOAM).

The products are characterized according to specific standards, to enable the comparison with the benchmark solution.

| Table 4-2 List of key parameters for TCF a Benchmark | - MW/ prepared by foaming machine |
|--|-----------------------------------|
|--|-----------------------------------|

| Critical parameters | EE 27.3.4 new & new poliolpolyeterol FOAM | Benchmark - mineral wool |
|--|---|--------------------------|
| Density [kg/m ³] | 35-40 | 70 |
| λ initial [W/m*K] EN ISO 12667 | 0.032 | 0.040 |
| Fire properties, SBI test, EN ISO 13823 | C-s3-d0 | A-s1-d0 |
| Acoustic (reduction in dB) EN ISO 16283 | 43 with plasterboard 47 without plasterboard | 49 |
| Tensile strength (kPa) | 140-160 | 50-100 |

D2.4 EENSULATE Foam material characterisation and durability assessment





It is important to emphasize that the foam developed was tested in the reaction to fire test, SBI test, as a separate material (not as an integrated system - curtain wall element), which is vaguely an organic material and it is not possible to obtain a higher class.

Regarding the period of validity for the developed two-component system, part A, polyol may be fit for 3 months from preparation, while part B, PMDI has the suitability of 12 months from the date of manufacture.

Technical and safety data sheets for the developed TCF system have been prepared. The documents are attached to the report as a separate file.

Compared to the previous report (deliverable 2.3), lambda measurements and acoustic tests have been carried out, as shown in Table 4-3. Moreover, external certification of the fire properties has been performed according to EN ISO 13823; the reaction to fire has been classified as C-s3-d0, i.e., the foam examined is combustible materials with limited contribution to fire. Albeit the foam has been found to be difficult to ignite (C), producing no droplets during burning (d0), the speed of smoke emission is of high intensity (s3).

Considering the values of the latter parameter, some measures must be undertaken to reduce smoke production, at least to d2 level – average production of smoke.

4.1.2 Single Burning Item (SBI) analysis for TCF

First SBI test was conducted in FireSERT Lab. University of Ulster have carried out the Single Burning Item test according to the EN ISO 13823. At the end of July 2019, Selena performed the second SBI test, only for selected neat TCF foam, in the accredited Pavus laboratory (Czech Republic). The test method was the same, except that the flame was applied to the PIR foam for 21 minutes, where in Ulster the test lasted 10 minutes and the fire was brought to the aluminum frame constituting the glass façade. Pavus laboratory has carried out the Single Burning Item test according to the EN ISO 13823, using the <u>EE27.3.4 new& new poliolpolyeterol</u> <u>& LDH</u> sample (<u>170418-SBI2- ORANGEFOAM</u> foam after a small modification).

A summary of the results obtained from the SBI test series is presented below:

| Table 4-3 Flammability | and smoke emission | hehaviour of FF27 3 / | 4 new& new notioInoly | eterol & I DH |
|------------------------|--------------------|-----------------------|-----------------------|---------------|
| Tuble + 5 Hummubility | | | + newa new ponoipor | |

| Parameter | Results | | | | |
|--|---|--|--|--|--|
| | EE27.3.4 new& new poliolpolyeterol & LDH | | | | |
| FIGRA _{0.3MJ} (W/s) | 172 | | | | |
| THR _{600s} (MJ) | 13 | | | | |
| SMOGRA (m ² /s ²) | 92 | | | | |
| TSP _{600s} (m ²) | 1117 | | | | |
| LFS (Y/N) | Y | | | | |
| FDP _{<10s} (Y/N) | Y | | | | |





| FDP _{>10s} (Y/N) | Y |
|------------------------------|---|
|------------------------------|---|

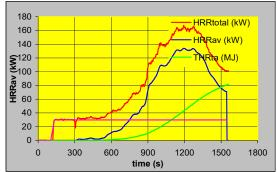
For the developed TCF (EE27.3.4 new& new poliolpolyeterol & LDH) the result of the class reaction to fire is C-s3, d0 (see discussion in Section 4.1.1).

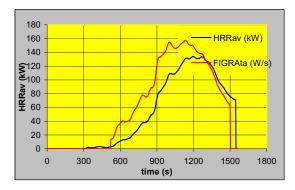
For each of the tests received reports and photographs before and after each SBI test performed are presented in following Figures.

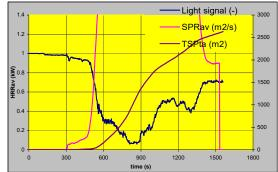


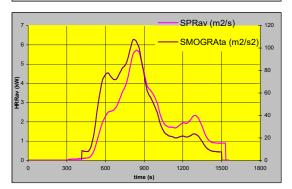












SBI-Test

Date of test: 23 červenec 2019

File name: Z210180481 3.sbi

| File name: | Z210180481_3.sbi | | | |
|--|--|--|---|---|
| Operator: | Hejná | | | |
| Specification | 20 | | | |
| Specificatio Material: | ns | PIR 150 mm | | |
| | it area (kg/m̯) | 0 | | |
| Thickness (n | | 0 | | |
| Thickness (I | | 0 | | |
| Fire attack | | | | |
| Start of test | (s) [.] | 300 | | |
| | sure time (s): | 1440 | | |
| | sure level (kW): | 30.172 | | |
| | | | | |
| Test conditi | ons | | | |
| Mounting: | | PAVUS | | |
| Substrate: | | 0 | | |
| Fixing: | | mechanicky | | |
| Standard us | ed: | ČSN EN 13823+A1 | | |
| | | | | |
| Results | | | | |
| Heat release | related | | <u>t-t0 (s)</u> | <u>t(s)</u> |
| Peak HRRay | / (t <t0+600s) [kw]:<="" td=""><td>73.0</td><td>600</td><td>900</td></t0+600s)> | 73.0 | 600 | 900 |
| Peak HRRay | / (t <t0+900s) [kw]:<="" td=""><td>133.9</td><td>894</td><td>1194</td></t0+900s)> | 133.9 | 894 | 1194 |
| Peak HRRay | / (t <t0+1200s) [kw]:<="" td=""><td>133.9</td><td>894</td><td>1194</td></t0+1200s)> | 133.9 | 894 | 1194 |
| Peak HRRay | / (t>t0) [kW]: | 133.9 | 894 | 1194 |
| | | | | |
| THRta (t0_t0 | 0+600s) [MJ]: | 10.4 | | С |
| THRta (t0_t0 |)+900s) [MJ]: | 43.8 | | |
| . – | | | | |
| . – |)+1200s) [MJ]: | 77.4 | | |
| THRta (t0_t0 |)+1200s) [MJ]: | 77.4 | | |
| THRta (t0_t0 Figra_tresho |)+1200s) [MJ]: ld1 [W/s]: | 77.4 157.28 | | |
| THRta (t0_t0 Figra_tresho Figra_tresho |)+1200s) [MJ]: ld1 [W/s]: | 77.4 157.28 157.28 | | 0 |
| THRta (t0_t0 Figra_tresho Figra_tresho Figra [W/s]: |)+1200s) [MJ]: d1 [W/s]: d2 [W/s]: | 77.4 157.28 157.28 157.28 | 004 | C |
| THRta (t0_t0 Figra_tresho Figra_tresho Figra [W/s]: Correspondi | 0+1200s) [MJ]: Id1 [W/s]: Id2 [W/s]: ng HRRav [kW]: | 77.4 157.28 157.28 | 831 | 1131 |
| THRta (t0_t0 Figra_tresho Figra [W/s]: Correspondii t(HRRav >= | 0+1200s) [MJ]: ld1 [W/s]: ld2 [W/s]: ng HRRav [kW]: 3[kW]) | 77.4 157.28 157.28 157.28 | 120 | 1131 420 |
| THRta (t0_t0 Figra_tresho Figra [W/s]: Correspondii t(HRRav >= t(THRta >= 0 | 0+1200s) [MJ]: ld1 [W/s]: ld2 [W/s]: ng HRRav [kW]: 3[kW]) 0.2[MJ]) | 77.4 157.28 157.28 157.28 | 120 123 | 1131 420 423 |
| THRta (t0_t0 Figra_tresho Figra [W/s]: Correspondii t(HRRav >= | 0+1200s) [MJ]: ld1 [W/s]: ld2 [W/s]: ng HRRav [kW]: 3[kW]) 0.2[MJ]) | 77.4 157.28 157.28 157.28 130.70 | 120 123 201 | 1131 420 423 501 |
| THRta (t0_t0 Figra_tresho Figra [W/s]: Correspondii t(HRRav >= t(THRta >= 0 | 0+1200s) [MJ]: ld1 [W/s]: ld2 [W/s]: ng HRRav [kW]: 3[kW]) 0.2[MJ]) | 77.4 157.28 157.28 157.28 | 120 123 201 | 1131 420 423 |
| THRta (t0_tC Figra_tresho Figra_tresho Figra [W/s]: Correspondi t(HRRav >= t(THRta >= (t(THRta >= (|)+1200s) [MJ]: Id1 [W/s]: Id2 [W/s]: Id2 [W/s]: Id2 [W/s]: 3[kW]: 0.2[MJ]: 0.4[MJ]: Id2 [MJ]: Id2 [MJ | 77.4 157.28 157.28 157.28 130.70 | 120 123 201 ed class: | 1131 420 423 501 C |
| THRta (t0_tC Figra_tresho Figra_tresho Figra [W/s]: Correspondi t(HRRav >= t(THRta >= (t(THRta >= (Smoke prod |)+1200s) [MJ]: Id1 [W/s]: Id2 [W/s]: Id2 [W/s]: Id4 [W]: 3[kW]) 0.2[MJ]) 0.4[MJ]) Uction related | 77.4 157.28 157.28 157.28 130.70 Estimate | 120 123 201 ed class: <u>t-t0 (s)</u> | 1131 420 423 501 C <u>t(s)</u> |
| THRta (t0_t0 Figra_tresho Figra_tresho Figra [W/s]: Correspondi t(HRRav >= t(THRta >= 0 t(THRta >= 0 <u>Smoke prod</u> Peak SPRav |)+1200s) [MJ]: ld1 [W/s]: ld2 [W/s]: ng HRRav [kW]: 3[kW]) 0.2[MJ]) 0.4[MJ]) uction related r (t <t0+600s) [m²="" s]:<="" td=""><td>77.4 157.28 157.28 157.28 130.70 Estimate 5.72</td><td>120 123 201 ed class: <u>t-t0 (s)</u> 540</td><td>1131 420 423 501 C <u>t(s)</u> 840</td></t0+600s)> | 77.4 157.28 157.28 157.28 130.70 Estimate 5.72 | 120 123 201 ed class: <u>t-t0 (s)</u> 540 | 1131 420 423 501 C <u>t(s)</u> 840 |
| THRta (t0_t0 Figra_tresho Figra_tresho Figra [W/s]: Correspondi t(HRRav >= t(THRta >= (t(THRta >= (Smoke prod Peak SPRav Peak SPRav |)+1200s) [MJ]: ld1 [W/s]: ld2 [W/s]: mg HRRav [kW]: 3[kW]) 0.2[MJ]) 0.4[MJ]) uction related v (t <t0+600s) [m²="" s]:<br="">v (t<t0+900s) [m²="" s]:<="" td=""><td>77.4 157.28 157.28 157.28 130.70 Estimate 5.72 5.72</td><td>120 123 201 ed class: <u>t-t0 (s)</u> 540 540</td><td>1131 420 423 501 C <u>t(s)</u> 840 840</td></t0+900s)></t0+600s)> | 77.4 157.28 157.28 157.28 130.70 Estimate 5.72 5.72 | 120 123 201 ed class: <u>t-t0 (s)</u> 540 540 | 1131 420 423 501 C <u>t(s)</u> 840 840 |
| THRta (t0_tC Figra_tresho Figra_tresho Figra [W/s]: Correspondii t(HRRav >= t(THRta >= (t(THRta >= (t(THRta >= (Smoke prod Peak SPRav Peak SPRav Peak SPRav |)+1200s) [MJ]: ld1 [W/s]: ld2 [W/s]: mg HRRav [kW]: 3[kW]) 0.2[MJ]) 0.4[MJ]) uction related v (t <t0+600s) [m²="" s]:<br="">v (t<t0+1200s) [m²="" s]:<br="">v (t<t0+1200s) [m²="" s]:<="" td=""><td>77.4 157.28 157.28 157.28 130.70 Estimate 5.72 5.72 5.72 5.72</td><td>120 123 201 ed class: <u>t-t0 (s)</u> 540 540 540</td><td>1131 420 423 501 C <u>t(s)</u> 840 840 840</td></t0+1200s)></t0+1200s)></t0+600s)> | 77.4 157.28 157.28 157.28 130.70 Estimate 5.72 5.72 5.72 5.72 | 120 123 201 ed class: <u>t-t0 (s)</u> 540 540 540 | 1131 420 423 501 C <u>t(s)</u> 840 840 840 |
| THRta (t0_tC Figra_tresho Figra_tresho Figra [W/s]: Correspondii t(HRRav >= t(THRta >= (t(THRta >= (t(THRta >= (Smoke prod Peak SPRav Peak SPRav Peak SPRav |)+1200s) [MJ]: ld1 [W/s]: ld2 [W/s]: mg HRRav [kW]: 3[kW]) 0.2[MJ]) 0.4[MJ]) uction related v (t <t0+600s) [m²="" s]:<br="">v (t<t0+900s) [m²="" s]:<="" td=""><td>77.4 157.28 157.28 157.28 130.70 Estimate 5.72 5.72</td><td>120 123 201 ed class: <u>t-t0 (s)</u> 540 540</td><td>1131 420 423 501 C <u>t(s)</u> 840 840</td></t0+900s)></t0+600s)> | 77.4 157.28 157.28 157.28 130.70 Estimate 5.72 5.72 | 120 123 201 ed class: <u>t-t0 (s)</u> 540 540 | 1131 420 423 501 C <u>t(s)</u> 840 840 |
| THRta (t0_tC Figra_tresho Figra_tresho Figra [W/s]: Correspondi t(HRRav >= t(THRta >= (t(THRta >= (t(THRta >= (Smoke prod Peak SPRav Peak SPRav Peak SPRav Peak SPRav |)+1200s) [MJ]: ld1 [W/s]: ld2 [W/s]: mg HRRav [kW]: 3[kW]) 0.2[MJ]) 0.4[MJ]) uction related v (t <t0+600s) [m²="" s]:<br="">v (t<t0+1200s) [m²="" s]:<br="">v (t<t0+1200s) [m²="" s]:<="" td=""><td>77.4 157.28 157.28 157.28 130.70 Estimate 5.72 5.72 5.72 5.72</td><td>120 123 201 ed class: <u>t-t0 (s)</u> 540 540 540</td><td>1131 420 423 501 C <u>t(s)</u> 840 840 840</td></t0+1200s)></t0+1200s)></t0+600s)> | 77.4 157.28 157.28 157.28 130.70 Estimate 5.72 5.72 5.72 5.72 | 120 123 201 ed class: <u>t-t0 (s)</u> 540 540 540 | 1131 420 423 501 C <u>t(s)</u> 840 840 840 |
| THRta (t0_tC Figra_tresho Figra_tresho Figra [W/s]: Correspondi t(HRRav >= t(THRta >= (t(THRta >= (t(THRta >= (Smoke prod Peak SPRav Peak SPRav Peak SPRav Peak SPRav |)+1200s) [MJ]: Id1 [W/s]: Id2 [W/s]: Id2 [W/s]: Id2 [W/s]: Id2 [WJ]) Id2 [MJ]) Id2 [MJ]) Id2 [MJ]) Id2 [MJ]) Id2 [MJ]) Id2 [MJ] Id2 [M | 77.4 157.28 157.28 157.28 130.70 Estimate 5.72 5.72 5.72 5.72 5.72 5.72 | 120 123 201 ed class: <u>t-t0 (s)</u> 540 540 540 | 1131 420 423 501 C <u>t(s)</u> 840 840 840 840 |
| THRta (t0_t0 Figra_tresho Figra_tresho Figra [Wis]: Correspondi t(HRRav >= t(THRta >= 0 t(THRta >= 0 t(THRta >= 0 Yeak SPRav Peak SPRav Peak SPRav Peak SPRav Peak SPRav TSPta (t0_t0 |)+1200s) [MJ]: Id1 [W/s]: Id2 [W/s]: Id2 [W/s]: Id2 [W/s]: Id2 [WJ]) Id2 [MJ]) Id2 [MJ]) Id2 [MJ]) Id2 [MJ]) Id2 [MJ]) Id2 [MJ] Id2 [M | 77.4 157.28 157.28 157.28 130.70 Estimate 5.72 5.72 5.72 5.72 5.72 5.72 | 120 123 201 ed class: <u>t-t0 (s)</u> 540 540 540 | 1131 420 423 501 C <u>t(s)</u> 840 840 840 840 |
| THRta (t0_t0 Figra_tresho Figra_tresho Figra [Wis]: Correspondi t(HRRav >= t(THRta >= 0 t(THRta >= 0 t(THRta >= 0 Yeak SPRav Peak SPRav Peak SPRav Peak SPRav Peak SPRav TSPta (t0_t0 |)+1200s) [MJ]: Id1 [W/s]: Id2 [W/s]: Id2 [W/s]: Id2 [W/s]: Id2 [WJ]) D.2[MJ]) D.4[MJ]) Ution related (t <t0+600s) [m²="" s]:<br="">(t<t0+1200s) [m²="" s]:<br="">(t<t0+1200s) [m²="" s]:<br="">(t<t0) [m²="" s]:<br="">I+600s) [m²]:</t0)></t0+1200s)></t0+1200s)></t0+600s)> | 77.4 157.28 157.28 130.70 Estimate 5.72 5.72 5.72 5.72 5.72 5.72 5.72 5.72 | 120 123 201 ed class: <u>t-t0 (s)</u> 540 540 540 | 1131 420 423 501 C <u>t(s)</u> 840 840 840 840 |
| THRta (t0_t0 Figra_tresho Figra_tresho Figra_tresho Figra [W/S]: Correspondi t(HRRav >= t(THRta >= 0 t(THRta >= 0 t(THRta >= 0 t(THRta >= 0 Peak SPRav Peak SPRav Peak SPRav Peak SPRav TSPta (t0_t0 TSPta (t0_t0 TSPta (t0_t0 Smogra ma | <pre>b+1200s) [MJ]: ld1 [W/s]: ld2 [W/s]: ld2 [W/s]:</pre> | 77.4 157.28 157.28 130.70 Estimate 5.72 5.72 5.72 5.72 5.72 5.72 5.72 5.72 | 120 123 201 class: <u>t-t0 (s)</u> 540 540 540 540 | 1131 420 423 501 C <u>t(s)</u> 840 840 840 840 |
| THRta (t0_t0 Figra_tresho Figra_tresho Figra_tresho Figra [W/s]: Correspondi t(HRRav >= t(THRta >= 0 t(THRta >= 0 t(THRta >= 0 t(THRta >= 0 Peak SPRav Peak SPRav Peak SPRav Peak SPRav TSPta (t0_t0 TSPta (t0_t0 TSPta (t0_t0 TSPta (t0_t0 TSPta (t0_t0 TSPta (t0_t0 TSPta (t0_t0 TSPta (t0_t0 | <pre>b+1200s) [MJ]: ld1 [W/s]: ld2 [W/s]: ld2 [W/s]: .2[MJ]) .2[MJ]) .2[MJ]) .4[MJ]) uction related r (t<t0+600s) [m<sup="">2/s]: r (t<t0+1200s) [m<sup="">2/s]: r (t<t0+1200s) [m<sup="">2/s]: r (t<t0) [m<sup="">2/s]: +900s) [m²]: +1200s) [m²]: +1200s) [m²]: +200s) [m²]:</t0)></t0+1200s)></t0+1200s)></t0+600s)></pre> | 77.4 157.28 157.28 130.70 Estimate 5.72 5.72 5.72 5.72 5.72 5.72 5.72 5.72 | 120 123 201 ed class: <u>t-t0 (s)</u> 540 540 540 | 1131 420 423 501 C <u>t(s)</u> 840 840 840 840 840 840 |
| THRta (t0_t0 Figra_tresho Figra_tresho Figra_tresho Figra [W/s]: Correspondi t(HRRav >= t(THRta >= 0 t(THRta >= 0 t(THRta >= 0 t(THRta >= 0 Peak SPRav Peak SPRav Peak SPRav Peak SPRav TSPta (t0_t0 TSPta (t0_t0) TSPta | <pre>b+1200s) [MJ]: ld1 [W/s]: ld2 [W/s]: ld2 [W/s]: .ld2 [W/s]: .2[MJ]) .2[MJ]) .4[MJ]) .4[MJ]) .4[MJ]) .4(tot+600s) [m²/s]: . (t<t0+1200s) [m<sup="">2/s]: . (t<t0+1200s) [m<="" td=""><td>77.4 157.28 157.28 157.28 130.70 Estimate 5.72 5.72 5.72 5.72 5.72 5.72 5.72 5.72</td><td>120 123 201 class: <u>t-t0 (s)</u> 540 540 540 540</td><td>1131 420 423 501 C <u>t(s)</u> 840 840 840 840 840 840 840 840</td></t0+1200s)></t0+1200s)></t0+1200s)></t0+1200s)></t0+1200s)></t0+1200s)></t0+1200s)></t0+1200s)></t0+1200s)></t0+1200s)></t0+1200s)></t0+1200s)></t0+1200s)></t0+1200s)></t0+1200s)></t0+1200s)></t0+1200s)></t0+1200s)></t0+1200s)></t0+1200s)></t0+1200s)></t0+1200s)></t0+1200s)></t0+1200s)></t0+1200s)></t0+1200s)></t0+1200s)></t0+1200s)></t0+1200s)></t0+1200s)></t0+1200s)></t0+1200s)></t0+1200s)></t0+1200s)></t0+1200s)></t0+1200s)></t0+1200s)></t0+1200s)></t0+1200s)></t0+1200s)></t0+1200s)></t0+1200s)></t0+1200s)></t0+1200s)></t0+1200s)></t0+1200s)></t0+1200s)></t0+1200s)></t0+1200s)></t0+1200s)></t0+1200s)></t0+1200s)></t0+1200s)></t0+1200s)></t0+1200s)></t0+1200s)></t0+1200s)></t0+1200s)></t0+1200s)></t0+1200s)></t0+1200s)></t0+1200s)></t0+1200s)></t0+1200s)></t0+1200s)></t0+1200s)></t0+1200s)></t0+1200s)></t0+1200s)></t0+1200s)></t0+1200s)></t0+1200s)></t0+1200s)></t0+1200s)></t0+1200s)></t0+1200s)></t0+1200s)></pre> | 77.4 157.28 157.28 157.28 130.70 Estimate 5.72 5.72 5.72 5.72 5.72 5.72 5.72 5.72 | 120 123 201 class: <u>t-t0 (s)</u> 540 540 540 540 | 1131 420 423 501 C <u>t(s)</u> 840 840 840 840 840 840 840 840 |
| THRta (t0_t0 Figra_tresho Figra_tresho Figra_tresho Figra_twshi Correspondi t(HRRav >= t(THRta >= 0 t(THRta >= 0 t(THRta >= 0 t(THRta >= 0 Peak SPRav Peak SPRav Peak SPRav Peak SPRav TSPta (t0_t0 TSPta (t0_t0 TSPta (t0_t0 TSPta (t0_t0 TSPta (t0_t0 TSPta (t0_t0 TSPta (t0_t0 TSPta (t0_t0 | <pre>b+1200s) [MJ]: ld1 [W/s]: ld2 [W/s]: ld2 [W/s]: .ld2 [W/s]: .2[MJ]) .2[MJ]) .4[MJ]) .4[MJ]) .4[MJ]) .4(tot+600s) [m²/s]: . (t<t0+1200s) [m<sup="">2/s]: . (t<t0+1200s) [m<="" td=""><td>77.4 157.28 157.28 157.28 130.70 Estimate 5.72 5.72 5.72 5.72 5.72 5.72 5.72 5.72</td><td>120 123 201 ed class: 540 540 540 540 540</td><td>1131 420 423 501 C <u>t(s)</u> 840 840 840 840 840 840 840 840 840 840</td></t0+1200s)></t0+1200s)></t0+1200s)></t0+1200s)></t0+1200s)></t0+1200s)></t0+1200s)></t0+1200s)></t0+1200s)></t0+1200s)></t0+1200s)></t0+1200s)></t0+1200s)></t0+1200s)></t0+1200s)></t0+1200s)></t0+1200s)></t0+1200s)></t0+1200s)></t0+1200s)></t0+1200s)></t0+1200s)></t0+1200s)></t0+1200s)></t0+1200s)></t0+1200s)></t0+1200s)></t0+1200s)></t0+1200s)></t0+1200s)></t0+1200s)></t0+1200s)></t0+1200s)></t0+1200s)></t0+1200s)></t0+1200s)></t0+1200s)></t0+1200s)></t0+1200s)></t0+1200s)></t0+1200s)></t0+1200s)></t0+1200s)></t0+1200s)></t0+1200s)></t0+1200s)></t0+1200s)></t0+1200s)></t0+1200s)></t0+1200s)></t0+1200s)></t0+1200s)></t0+1200s)></t0+1200s)></t0+1200s)></t0+1200s)></t0+1200s)></t0+1200s)></t0+1200s)></t0+1200s)></t0+1200s)></t0+1200s)></t0+1200s)></t0+1200s)></t0+1200s)></t0+1200s)></t0+1200s)></t0+1200s)></t0+1200s)></t0+1200s)></t0+1200s)></t0+1200s)></t0+1200s)></t0+1200s)></t0+1200s)></t0+1200s)></t0+1200s)></pre> | 77.4 157.28 157.28 157.28 130.70 Estimate 5.72 5.72 5.72 5.72 5.72 5.72 5.72 5.72 | 120 123 201 ed class: 540 540 540 540 540 | 1131 420 423 501 C <u>t(s)</u> 840 840 840 840 840 840 840 840 840 840 |
| THRta (t0_t0 Figra_tresho Figra_tresho Figra_tresho Figra [W/s]: Correspondi t(HRRav >= t(THRta >= 0 t(THRta >= 0 t(THRta >= 0 t(THRta >= 0 Peak SPRav Peak SPRav Peak SPRav Peak SPRav TSPta (t0_t0 TSPta (t0_t0) TSPta | <pre>b+1200s) [MJ]: ld1 [W/s]: ld2 [W/s]: ld2 [W/s]: .ld2 [W/s]: .2[MJ]) .2[MJ]) .4[MJ]) .4[MJ]) .4[MJ]) .4(tot+600s) [m²/s]: . (t<t0+1200s) [m<sup="">2/s]: . (t<t0+1200s) [m<="" td=""><td>77.4 157.28 157.28 157.28 130.70 Estimate 5.72 5.72 5.72 5.72 5.72 5.72 5.72 5.72</td><td>120 123 201 ed class: 540 540 540 540 540</td><td>1131 420 423 501 C t(s) 840 840 840 840 840 840 840 840 840 840</td></t0+1200s)></t0+1200s)></t0+1200s)></t0+1200s)></t0+1200s)></t0+1200s)></t0+1200s)></t0+1200s)></t0+1200s)></t0+1200s)></t0+1200s)></t0+1200s)></t0+1200s)></t0+1200s)></t0+1200s)></t0+1200s)></t0+1200s)></t0+1200s)></t0+1200s)></t0+1200s)></t0+1200s)></t0+1200s)></t0+1200s)></t0+1200s)></t0+1200s)></t0+1200s)></t0+1200s)></t0+1200s)></t0+1200s)></t0+1200s)></t0+1200s)></t0+1200s)></t0+1200s)></t0+1200s)></t0+1200s)></t0+1200s)></t0+1200s)></t0+1200s)></t0+1200s)></t0+1200s)></t0+1200s)></t0+1200s)></t0+1200s)></t0+1200s)></t0+1200s)></t0+1200s)></t0+1200s)></t0+1200s)></t0+1200s)></t0+1200s)></t0+1200s)></t0+1200s)></t0+1200s)></t0+1200s)></t0+1200s)></t0+1200s)></t0+1200s)></t0+1200s)></t0+1200s)></t0+1200s)></t0+1200s)></t0+1200s)></t0+1200s)></t0+1200s)></t0+1200s)></t0+1200s)></t0+1200s)></t0+1200s)></t0+1200s)></t0+1200s)></t0+1200s)></t0+1200s)></t0+1200s)></t0+1200s)></t0+1200s)></t0+1200s)></t0+1200s)></pre> | 77.4 157.28 157.28 157.28 130.70 Estimate 5.72 5.72 5.72 5.72 5.72 5.72 5.72 5.72 | 120 123 201 ed class: 540 540 540 540 540 | 1131 420 423 501 C t(s) 840 840 840 840 840 840 840 840 840 840 |

http://www.fire-uk.com

SBI Software V03.2 commissioned by FIRE Ltd.





t(s)

900

960

960

960

С

С

924

480

471

537

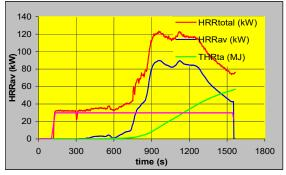
С

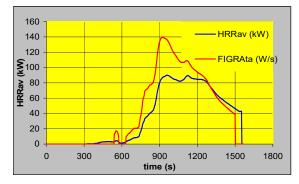
<u>t(s)</u>

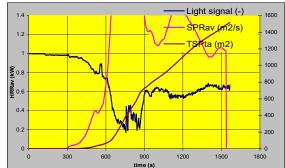
726

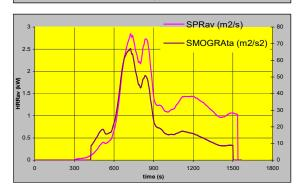
726











SBI-Test

Date of test: 29 červenec 2019 File name: \SBI\Results\Z210180481_5.sb1 Hejná Operator: Specifications Material: **PIR 150 mm** Mass per unit area (kg/m,) 0 Thickness (mm) 150 Fire attack Start of test (s): 300 Burner exposure time (s): 1440 Burner exposure level (kW): 32.086 Test conditions Mounting: PAVUS Substrate: 0 Fixing: mechanicky Standard used: ČSN EN 13823+A1 Results Heat release related <u>t-t0 (s)</u> Peak HRRav (t<t0+600s) [kW]: 80.3 600 Peak HRRav (t<t0+900s) [kW]: 89.9 660 Peak HRRav (t<t0+1200s) [kW]: 89.9 660 Peak HRRav (t>t0) [kW]: 89.9 660 THRta (t0_t0+600s) [MJ]: 8.2 THRta (t0_t0+900s) [MJ]: 34.0 THRta (t0_t0+1200s) [MJ]: 54.0 Figra_treshold1 [W/s]: 139.56 Figra_treshold2 [W/s]: 139.56 Figra [W/s]: 139.56 Corresponding HRRav [kW]: 87.10 624 t(HRRav >= 3[kW]) 180 $t(THRta \ge 0.2[MJ])$ 171 t(THRta >= 0.4[MJ]) 237 **Estimated class:** Smoke production related <u>t-t0 (s)</u> Peak SPRav (t<t0+600s) [m²/s]: 2.85 426 Peak SPRav (t<t0+900s) [m²/s]: 2.85 426

Peak SPRav (t<t0+1200s) [m²/s]: 726 2.85 426 Peak SPRav (t>t0) [m²/s]: 2.8 426 726 TSPta (t0_t0+600s) [m²]: 725.8 **S**3 TSPta (t0_t0+900s) [m²]: 1105.0 TSPta (t0_t0+1200s) [m²]: 1450.2 Smogra max [m²/s²] 67.11 **S2** at SPRav [m²/s] 2.80 423 723 $t(SPRav \ge 0.1[m^2/s])$ 123 423 t(TSPta >= 6[m²]) 126 426 Estimated class: **S**3

SBI Software V03.2 commissioned by FIRE Ltd.





393

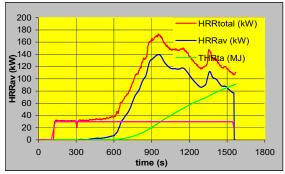
S3

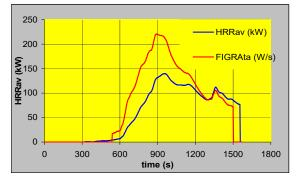
93

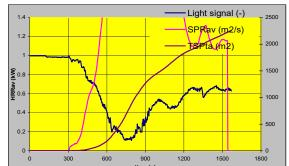
http://www.fire-uk.com

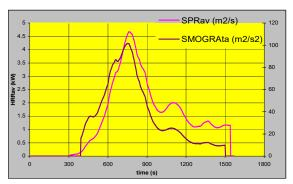
Estimated class:







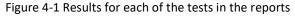




SBI-Test

Date of test: 29 červenec 2019 File name: \SBI\Results\Z210180481_6.sb1 Operator: Hejná Specifications Material: PIR 150 mm Mass per unit area (kg/m.) 0 Thickness (mm) 150 Fire attack Start of test (s): 300 Burner exposure time (s): 1440 Burner exposure level (kW): 31.261 Test conditions Mounting: PAVUS Substrate: 0 Fixing: mechanicky Standard used: ČSN EN 13823+A1 Results Heat release related <u>t-t0 (s)</u> <u>t(s)</u> Peak HRRav (t<t0+600s) [kW]: 131.6 600 900 Peak HRRav (t<t0+900s) [kW]: 139.7 654 954 Peak HRRav (t<t0+1200s) [kW]: 954 139.7 654 Peak HRRav (t>t0) [kW]: 139.7 654 954 THRta (t0_t0+600s) [MJ]: D 20.3 THRta (t0_t0+900s) [MJ]: 57.2 THRta (t0_t0+1200s) [MJ]: 85.7 Figra_treshold1 [W/s]: 220.73 Figra_treshold2 [W/s]: 220.73 220.73 С Figra [W/s]: Corresponding HRRav [kW]: 130.40 591 891 t(HRRav >= 3[kW])213 513 $t(THRta \ge 0.2[MJ])$ 171 471 t(THRta >= 0.4[MJ]) 240 540 **Estimated class:** D Smoke production related <u>t-t0 (s)</u> <u>t(s)</u> Peak SPRav (t<t0+600s) [m²/s]: 4.67 462 762 Peak SPRav (t<t0+900s) [m²/s]: 4.67 462 762 Peak SPRav (t<t0+1200s) [m²/s]: 762 4.67 462 Peak SPRav (t>t0) [m²/s]: 4.7 462 762 TSPta (t0_t0+600s) [m²]: 1265.1 S3 TSPta (t0_t0+900s) [m2]: 1829.0 TSPta (t0_t0+1200s) [m²]: 2179.7 Smogra max [m²/s²] 101.67 **S2** at SPRav [m²/s] 4.60 450 750 $t(SPRav \ge 0.1[m^2/s])$ 78 378

SBI Software V03.2 commissioned by FIRE Ltd.



t(TSPta >= 6[m2])





Total views to the exposed surfaces of the vertical outer edges of long and short sashes in the SBI test







Figure 4-2 Pictures of tested samples

Views to the exposed surfaces of the specimens after the SBI test



Figure 4-3 Pictures of tested samples after exposure to fire





4.1.3 Obtained certificates for TCF

To verify the developed product, Selena performed TCF certification in terms of thermal insulation and fire resistance. Tests was carried out at ITB in Poland (Figure 4-12) and at the Czech Accreditation Institute – PAVUS (Figure 4-13), respectively.

| ORD | tytut Techniki Budowlanej ur or restring Labonarones alle je Make Come for Accedition | | CABDINATORY LEY C: Test rethod Determination of them type FOX 314, tantic Measurements were o thickness of 20 K and | arried out i | wity 1. In stoar tion, sample p n mean speci | ly-state con osition both | sture of 10°C | e-sample g to PN-E tempora ure (22.2 | tire differen -22.7)*C | Page 2 a leter apparatus 02 106 over sample |
|--|---|-----------------------------|--|-------------------------------|--|------------------------------|----------------------------------|---|-------------------------------|--|
| THERMAL PHYSICS, ADOUSTICS AND THERMAL PHYSICS, ADOUSTICS AND TEST REPO | ENVIRONMENT DEPARTMENT / ENVIRONMENT LANDRATORY DRT Nº LZF02-06052/18/R61NZ | Properties ZF | Test results Betated information of Detated information of Detated information of Betative change of sa The resultive change of Nominal thickness of | were condit | opect can be t coned in temp s during condi- tig the test Arr | erature 23 ± tioning, Δm, | 2°C, RH 50- did not exce | -56%, for) | 1.Fire-o- | |
| This report was columed in t | opicase, two copies monived the Claust and one cody remained all | 116 | Results of thermal con | iductivity of | the two comp | ionent PIR fi | ann ann baon | iented in t | able T. | |
| Client | Selena Laba Spi z o.o. | | | | | Table 1 | | | | |
| Clerif address | ul. Polna 14-18; Siechnice 55-011 | | Harrison and the | P | d | | ies during the | | Å | R (m ² -K/W) |
| Cherr, address | | | Sample number | kg/m ^r | m. | 4d 171 | AV m ² | ép kg/m | Wi(m:K) | H (D WW) |
| | INFORMATION ABOUT PRODUCT | | T/LZF02- 06052/18/R61NZF | 0.06 | 0,04734 | 1.3x10 ⁻⁴ | 1,2x10.0 | -0,09 | 0.0310 | 1.6261 |
| Menufactural (name and address): | Selena Labs Sp. 2 o.b. ur Potna 14-18, Stechnice 55-011 | | 0712F02- 06052/18/R01N2F | 37,7 | 0.05177 | 4.0x10* | 4,0x10* | 9,03 | 0,0316 | 1,6373 |
| same and address of factory. | Onon PU. Sp. z o.o. ul. Pienzycka 4, 58-200 Dzient | toniaw | U//LZF02- 0296218/200NZF | 40,3 | 0,04687 | 3,0x10/8 | 3.0x10* | 0,00 | 0,0349 | 1,3447 |
| Product: | Two Component PIR foam | | IV/12F02- 06052/16/R61NZF | 40.6 | 0.04117 | 5.0×10 ⁻⁸ | 4.0x10 ^m | 0.05 | 0.0345 | 1,1944 |
| information about product, intended use, and the number of the applicable system of assessment and verification | Rigid insulating sandwich panels. | | V / LZF02- 05052/18/R61NZF | 37,1 | 0,64613 | 6,0x10 ⁻⁰ | 5,0x10 [®] | -0,67 | 0,0307 | 1,4716 |
| of constancy of performance | intervention about last item | | The expanded uncer confidence of approx | tainty were emately 05 | calculated in % of 3% acr. | to Gard of u | ot s = 2, white acedainty 1.5 | th corresp -208 | onds to the | level of |
| Test item: name, description, condition, identification | Materials and products for thermal insulation - T toam | wa Component PIR | The uncertainty value directly to the character the variability of prod | e refers to t teristics of | the individual a given produ | test results. | The value of the laborato | funcertair ny does n | ity can not i of tiave kno | te assigned wiedge about |
| Base of receipt: | 05.12.2018 / | | Legend: | | | | | | | |
| Receipt procedure: | The receipt procedure in accordance with the Proc | edure PZ ZLB 18 | 0 - Measured thickness p - density of the samp | of the san | npie | | | | | |
| N [®] of succept protocol: | LZF00-D6062/18/HRITNZF | | R - thermal /esistance A - thermal conductivity | | | | | | | |
| Further information about test item | For laboratory tests 8 samples with dimensions of (wore delivered (Figure 1) | (300x300x50) mm | al (a section of a | | 1 | - | | ani ' | | |
| | Information about test | | 1.1 | | 15 | | THE R | | | |
| Tost commencement data: | 27 12 2018 / | | | | Log III | | | | | |
| Teat completion state: | 25.12.20187 | | | | 1240 | E- CODdaym | thmize: | | | |
| The person performing the test: | Zhigniew Kositeki | | | | | | | - | | |
| THERMAL PHYSICS, ACOUSTICS AND 52-658 Warsaw ul. Kaswerdw 21 161. Stoley Research Institute (20 011 Vernau 196 10 01 164 - 4622 525 77 30 02-059 Warsaw 9 | ENVIRONMENT LABORATORY 22 56 64 276 (fax 22 56 64 276 (email: fizyka@i0.pl can the 4622 52 62 67 for entry bit 52 m. There exists agon toxicolog (VAT, PLE25000356 (www.dh.pt) exists/arg/00 | NUT 28 HS (+4622 H25 (4) | Figu | ire 1. A foo | m sample aff | ar testing (d | imensions of | 1.300x300 | x60 mm) | |
| | LABORATORY UP | TEST REFORT | H'LZFOLGEOSZIISIBSIHED | | Page 1.5 | 400 - | | | | |
| | | | | | | | | | | |
| | | | 4.4.5 | | | | | | | |



| EENSUL | TE |
|---------------|----|







CLASSIFICATION REPORT No. PK1-01-19-045-E-0

Page 2 of 4

1 INTRODUCTION

- 1.1 This Classification Report specifies classification method for the product Two-component foam (TCF) in conformity with the procedures set forth in ČSN EN 13501-1:2018.
- 1.2 This Classification Report has 4 pages and it can be used or reproduced as a whole only.

2 DETAILED INFORMATION ON THE ELEMENT TO BE CLASSIFIED

2.1 General

The product – Two-component foam (TCF) is made by the company Selena Labs Sp. z o.o., Pieszycka 1, 58-200 Dzierżoniów, Polska. It is the highly insulating and flame-retardant foam. It is used as light insulation material.

2.2 Product description

150÷180 mm Thickness: Density: Composition: 35÷40 kg/m³ PIR, fire retardants

3 REPORTS AND RESULTS IN SUPPORT OF CLASSIFICATION

| Name of the Laboratory Address Accreditation number: | Name of sponsor of the Test Report | Report number Date of issue | Test method |
|--|---|--------------------------------|-------------------------|
| Veseli nad Luznici Pieszy ATL No. 1026 58-20 | Selena Labs Sp. z o.o. Pieszycka 1 58-200 Dzierżoniów | Pr-19-1.112 2019-09-30 | ČSN EN 13823+A1:2018 |
| | Polska | Pr-19-1.113 2019-09-30 | ČSN EN ISO 11925-2:2011 |

CLASSIFICATION REPORT No. PK1-01-19-045-E-0

Page 3 of 4

| Test method | Parameter | | Results | | | |
|--|---|--------------------|----------------------------------|--|--|--|
| | | Number of tests | Continuous parameter- mean | Compliance with parameters | | |
| ČSN EN 13823 | $\begin{array}{l} FIGRA_{0.4 \ \rm LM}(W/s)\\ THR_{5005}\ (MJ)\\ LFS < edge \ of \ specimen\\ SMOGRA\ (m^2/s^2)^{1)}\\ TSP_{6005}\ (m^2)^{11}\\ non-occurring \ of \ faming \ draplets/particles \end{array}$ | 3 | 172.5 13.0 92.2 1,117.3 | ≤ 250 (C) ≤ 15.0 (C) yes (B) ≤ 180 (s2) > 200 (s3) yes (d0) | | |
| ČSN EN ISO 11925-2 Surface exposure thickness of 10 mm | Fs ≤ 150 mm up to 60 s Filter paper non-ignition | 6 | • | yes (B) yes (d0) | | |
| ČSN EN ISO 11925-2 Edge exposure thickness of 10 mm | Fs ≤ 150 mm up to 60 s Filter paper non-ignition | 6 | - | yes (B) yes (d0) | | |
| ČSN EN ISO 11925-2 Surface exposure thickness of 60 mm | $Fs \leq 150 \text{ mm up to } 60 \text{ s}$ Filter paper non-ignition | 6 | | yes (B) yes (d0) | | |
| ČSN EN ISO 11925-2 Edge exposure thickness of 60 mm | Fs ≤ 150 mm up to 60 s Filter paper non-ignition | 6 | - | yes (B) yes (d0) | | |

4 CLASSIFICATION AND FIELD OF APPLICATION

- 4.1 Classification references
- This classification was carried out in conformity with ČSN EN 13501-1:2018.
- 4.2 Classification

3.2 Results

The product - Two-component foam (TCF) - in conformity with its behaviour under the reaction-to-fire tests, is classified as follows:

Reaction to fire class: C-s3,d0

- 4.3 The field of application
- This classification applies for the following parameters of the product:

Products from PIR and fire retardants core with thickness of 150 mm and density of 37kg/m³± 15 %.

This classification applies for the following end-use applications:

The product Two-component foam (TCP) - is intended for using as light insulation material. The core should be covered with metal sheets with thickness minimum of 0.8 mm and meting point equal to or greater than 1,000 °C.

Figure 4-5 Certification of TCF in terms of fire resistance (Pavus).





Thanks to the conducted tests for the integrated curtain wall system and the foam itself, we can compare the results and, above all, confirm the flame class for the developed TCF foam within the EENSULATE project. The certificate from the Czech Accreditation Institute - PAVUS for TCF – PIR foam is under development and will be sent to the EENSULATE project coordinator (due to the tests just carried out, end of July this year).

4.2 The OCF – PU foam

To improve fire behavior of OCF Selena used nanosized inorganic fillers (LDH) and expandable graphite (EG) which ensure high level of fire resistance. The experience from two component foam was transferred to increase the fire properties and removing toxic compound (eg halogen molecules).

Selena Labs has developed an innovative One Component Foam (OCF), <u>WP5 6 2</u>, which is a spray polyurethane foam. To improve fire behaviour and insulating efficiency, Selena Labs used nanosized inorganic fillers and expandable graphite in proven proportions.

4.2.1 Parameters & durability of OCF

Selena as a global leader in the production of OCF has implemented and tested recipes. Thus, the existing recipe of polyurethane foam, <u>benchmark – B1 Straw PU Foam, Tytan</u>, which was modified by replacing the halogen flame retardant with more environmentally friendly. A special polyester polyol was used in foam, which thanks to its chemical structure, works well as a flame retardant in polyurethane foams.

| | BENCHMARK B1 Straw PU Foam, Tytan | DEVELOPED OCF - WP5_6_2 <2,5 off LDH1 and <5,5% off EG | | |
|---|---|--|--|--|
| TOXIC COMPOUNDS | CONTAINING | NOT PRESENT | | |
| NET CONTENT [g] | 385 | 385 | | |
| FLAMMABILITY CLASS (DIN 4102) | B1 *certificate for B s1 d0 (test method EN ISO 11925-2, EN 13823) | B1 | | |
| YIELD (linear meter) | ≤5 | ≤6 | | |
| DENSITY [kg/m³] | 13 - 15 | 16 - 18 | | |
| DIMENSIONAL STABILITY [%] temperature of the can : application temperature 10 : 30 °C | ≤5 | ≤ 5 | | |

Table 4-4 List of key parameters for developed OCF foam (with <2,5 off LDH1 and <5,5% off EG) and benchmark B1Straw PU Foam, Tytan







Figure 4-6 Developed OCF formulation compared with benchmark, B1– YIELD (left) and FLAMMABILITY CLASS (right)

Selena developed a special 1.5 Component system to release solid additives during foam application, solving the problems of sedimentation of solid flame retardants in OCF. An additional cylinder is used, which is embedded in a metal can. Releasing the fillers placed in the additional cylinder is done by unscrewing the bottom of the can and thus the mechanical release of the additives into the foam takes place.

Special system 1,5 Component allows to achieve proper mixing and be stable for a period of 12M from the production.



Figure 4-7 Special system (1,5K) which consist of several elements like specific can with tailored little tube inside

Technical and safety data sheets for the developed OCF system have been prepared. The documents are attached to the report as a separate file.

4.2.2 Certificates obtained for OCF





| | | CARCINATORY CZF | | .1937 B | LENGTE Nº LEET | 1 (4912/ARI) | NZF | | Psign 2 z |
|---|---|--|--|--|---|--|---------------------------------|----------------------------|----------------------------|
| GRO | tytut Techniki Budowlanej up or testwa Laboaktores antor y hak cardinania etaron artifuta | Treat method Desermination of the type FOX 314, lande Meauumination write thickness of 20 K are Additional information | Impe orienta carried out i heat move | tioh, sample p in maan speci ment veitcas? | nien tompara nien tompara y up, at ambr | anceroing sture of 10°C, and temperatu | temperat re (22.2- | une differen | |
| THERMAL PHYSICS, ACOUSTICS AND THERMAL PHYSICS, ACOUSTICS AND | ENVIRONMENT DEPARTMENT / ENVIRONMENT LABORATORY | Test results Before tests samples Relative change of si | | | | | | 5m. | |
| TEST REPO | DRT Nº LZF01-06052/18/R61NZF | The relative change i Nominal thickness of | n mans duri | ng she liest An | n, did not ex | ceed G.A% | a a ny | | |
| This report was released in t | spicate, two oppes received the Client and one copy remained at ITB. | Results of thermal co | nductivity of | the one carri | ponent PU fo | xan) are press | et ni, tječe | cile 1 | |
| Clienti | Selene Labs Sp. z o o | | | | Table 1 | | | | |
| Client address: | ul Potna 14-18, Sieconnice 55-011 | Sampla number | p kg/m ^a | d m | Charic Aid m | tes during the | test Ap ka/m ³ | A W/(m·K) | R (m ² KAW) |
| | INFORMATION ABOUT PRODUCT | 1/L2F01- 06052/18/R01NZF | 15.8 | 0.04705 | 0.00 | 0.00 | -0.09 | 0.0362 | 1.3002 |
| Manufecturer (name and address) | Selana Labo Sp. z o.o. ul Poina 14-18; Siechnice 55-011 | 2 / L2F01- 08052/18/P01NZF | \$7.2 | 0.04745 | 4.0x10 | -4.0x10* | 0.04 | 0,0359 | 1,3210 |
| lame and address of factory: | Orion PU. Sp. z e.o. ul. Pieszycka 4, 68-200 Dzierzoniów | 3 / LZFD1- 06052/18/R61NZF | 16,7 | 0.04767 | -3.0x10* | -3.0x10* | -0,03 | 0,0364 | 1.3107 |
| Froduct | One Component PU form | 4.1 LZF01- 02962/18/200NZF | 16.2 | 0.04584 | 2.5x10 ⁴ | 2.3810* | -0,15 | 0.0356 | 1,2805 |
| information about product, intended one, and the number of the applicable system of assessment and verification | Products for sealing the space between the frames of windows and doors. filling cracks and small, still gaps in the joints between elements of the partitions in a building. | 57122F01- 26052/18/R51N2F | 18,4 | 0.04745 | 1.Ex10* | 1.7x10 ⁴ | -0,13 | 0,0360 | 1,3192 |
| at constancy of performance: | Information about teat liken | The expanded unce confidence of appro | | | | | | onds to the | level of |
| Test Item: name, description, condition, dentification | Materials and products for thermal insulation - One Component Pl foam | The unpertainty valu directly to the chara- the variability of pro- | cteristics of | a given prod | uct because | the laborator | underfær y does n | ity can not of have kno | e assigned wiedge about |
| Date of receipt: | 05.12.2018 r. | Lagend: | | | | | | | |
| leceipt procedum; | The receipt procedure in accordance with the Procedure PZ ZLB 18 | d - Measured Incknes p - density of the same | s of the ser | nate | | | | | |
| ^{if} of receipt protocol: | LZF00-06052/18/R61NZF | R - thermal resistance A - thermal conductivity | | | | | | | |
| urther information about test item: | For laboratory tests 5 samples with dimensions of (300x300x50) mm were delivered (Figure 1). | | 111 | are . | - | - | | | |
| | Information about test | 1 | 1 | 25 | | #Q. | 60 | | |
| est commencement date: | 27.12.2018 r. | | | | | | | | |
| est completion date: | 28 12,2018 r. | | | | FOT-DEX | R/W/ASHC | e | | |
| he person performing the text: | Ztigniew Kosiński | 1 | | | | | | - | |
| HERMAL PHYSICS, ACOUSTICS AND 2-655 Warnaw Lul, Kaswerriw 21 (10) 2 | ENVIRONMENT LABORATORY 2 56 54 276 i fax 22 56 54 276 i amaii: Gruka@im.el | | | | | | - | - | |
| atro Recearch ruthing 00-611 Warraw (705) 60 (fox +4622 825 77 00 (02-668 Warraw (Re | 2 66 64 276 (fax 22 56 54 276 email: fizyka@itb.pl es (lat+4022 825 64 77 (fax +6022 52 52 50) Encoder to -4522 825 38 56 +4222 825 gen 20366183) (VAT) (%.523200656) (www.itb.gl (instym.itg)(b.pl | Fig | ure 1 A for | an sample at | tec testing ic | fimenaions of | 300x300 | 50 mm) | |

Figure 4-8 Certification of OCF in terms of thermal insulation

When it comes to fire resistance, the commercially available non-flammable foam - PU foam from B1 in Euroclass B s1 - has been used, which has been modified. The modification involved the use of halogen-free flame retardants, the second generation. Foam development in Ulster tests showed a better flame retardation of the product. For this reason, we have not applied for product certification because it is the second additional product developed as part of the EENSULATE project and the lack of business case for the developed OCF foam.





5 Publication of the results

Recently, paper entitled "Fire Retardant Action of Layered Double Hydroxides and Zirconium Phosphate Nanocomposites Fillers in Polyisocyanurate Foams", by Eleni Asimakopoulou, Jianping Zhang, Maurice Mckee, Kinga Wieczorek, Anna Krawczyk, Michele Andolfo, Marco Scatto, Michele Sisani, Maria Bastianini, Anastasios Karakassides & Pagona Papakonstantinou, has been published in *Fire Technology* (DOI: 10.1007/s10694-020-00953-7; published online on Feb 10th 2020). The title page of the abovementioned paper is shown in Figure 5-1. This study evaluated the fire behaviour of TCF foams, enhanced with lamellar inorganic fillers (MgAlCO₃, MgAl Stearate, and Zirconium Phosphate PIR-ZrP octadecylamine), as well as their post-burning characterization and morphological evaluation of residual materials.





Fire Technology © 2020 Springer Science + Business Media, LLC, part of Springer Nature Manufactured in The United States https://doi.org/10.1007/s10694-020-00953-7



Fire Retardant Action of Layered Double Hydroxides and Zirconium Phosphate Nanocomposites Fillers in Polyisocyanurate Foams

Kinga Wieczorek, Anna Krawczyk and Michele Andolfo, SELENA Lab, Ul. Polna 14-18, 55011 Siechnice, Poland

Marco Scatto, Michele Sisani and Maria Bastianini, Prolabin and Tefarm SRL, Via dell'Acciaio 9, 06134 Perugia, Italy

Anastasios Karakassides and Pagona Papakonstantinou, Engineering Research Institute, School of Engineering, Ulster University, Newtownabbey BT37 0QB, UK

Received: 18 June 2019/Accepted: 16 January 2020

Abstract. Modern day energy codes are driving the design and multi-layered configuration of exterior wall systems with a significant emphasis on achieving high performance insulation towards improving energy performance of building envelopes. Use of highly insulating polyisocyanurate (PIR) based materials enhanced with ecofriendly lamellar inorganic fillers reinforces energy performance requirements, environmental challenges and cost reduction without compromising the overall building fire safety. The current work assessed the fire behaviour of PIR modified with three layered fillers, namely MgAlCO3 (PIR-LDH1), MgAl Stearate (PIR-LDH2) and Zirconium Phosphate octadecylamine (PIR-ZrP3). For each of the fillers, three loadings (2, 4 and 6% by weight) were used. Optical analysis by X-ray diffraction patterns (XRD), cone calorimeter (CC), thermogravimetric (TGA) analysis, post-burning morphological evaluation using field emission scanning electron microscope (FESEM) and diffuse reflectance infrared spectroscopy (DRIFT) analysis, were performed. The results indicated that fire reaction properties and thermal stability of foam samples were enhanced with all three different lamellar inorganic smart fillers. The initial degradation temperature of PIR-layered filler samples was increased, demonstrating that incorporation of flame retardants decelerated the degradation of the PIR foam and contributed to significant char formation, from 19.5% in pure PIR samples to 33% in PIR-6%LDH1 samples. Increasing the filler content also resulted in improved char properties and decreased peak Heat Release Rates (HRR) in the cone calorime-

Published online: 10 February 2020

 \square

Figure 5-1 Title page of recent publication.

Eleni Asimakopoulou ()*, Jianping Zhang and Maurice Mckee, FireSERT, Belfast School of Architecture and the Built Environment, Ulster University, Newtownabbey BT37 0QB, UK

^{*}Correspondence should be addressed to: Eleni Asimakopoulou, E-mail: e.asimakopoulou@ulster.ac.uk





6 Conclusion

Selena presents research on highly insulating materials to be a component of curtain wall glass facades, specifically a TCF to be used for the manufacturing of spandrel elements replacing cut-to-measure mineral wool panels (TCF is used either within the manufacturing line) and a OCF to be used as an effective thermal sealant at the interface between curtain wall and sub-structures, to be packaged in a pressurized can of variable size in order to be easily used in construction sites. TCF and OCF formulations with smart filler were prepared in order to evaluate and improve their morphological and mechanical properties, thermal conductivity, yield strength, fire resistance, thermal properties and filler content.

The developed products in the above task were characterized in external accredited units. Thermal insulation efficiency increased by the 20% by means of the TCF with solid additives and density of 35-40 kg/m³ and of the 10% by means of the OCF with solid additives and density of 16-18 kg/m³, the lambda parameter of benchmark is 0.04 W/m·K for both products. Two component foam's reaction to fire has been evaluated as C-s3-d0, which is sufficient in terms of fire resistance and droplet formation, but to be improved with respect to smoke generation. Additional activities and tests need to be performed in order to launch the product on the market. In particular, some additional smoke-supressing additives can be examined. The most promising candidates are: zinc aluminate, aluminium trihydrate, magnesium hydroxides, zinc silicate, and pyromellitic anhydride. Moreover, inorganic additives reduce also release of most toxic combustion products, like hydrogen cyanide and carbon monoxide. Selena's experience with aluminium trihydrate is quite positive, as proven in other projects and new products' R&D. Another option is to increase amount of currently used additives, LDHs and/or expanded graphite.

Finally, it has been found that TCF foam exhibits good sound insulating properties, comparable to the benchmark – mineral wool.